# Maine Charter School Commission

Maine Arts Academy

### **ANNUAL MONITORING REPORT 2019-2020**

January 2021

The Maine State Charter School Commission will provide thoughtful stewardship in authorizing and monitoring public charter schools consistent with State statutes to create unique, high-quality learning options for Maine students.

#### January 2021

On September 23, 24 and 25, 2020, the Maine Charter School Commission Review Team completed Zoom meetings with Maine Arts Academy teachers/staff, students, parents, and members of the school's leadership and Governing Board. The Review Team also reviewed data provided by the school. Information gathered from documents and interviews was used to determine the extent to which the school has met its contracted performance targets. This report addresses the school's performance relative to the performance framework.

In March of 2020, due to the COVID-19 virus, the school year was abruptly interrupted by the need for schools to close their facilities and continue the remainder of the school year via remote instruction. The Maine Charter School Commission realizes that these months were stressful and difficult for students, teachers, and families, and that the learning and assessments completed during this time were likely affected by the situation. The Maine Charter School Commission will take circumstances into consideration when reviewing data and making high-stakes decisions.

Commission Liaison to the School	John Bird
MCSC Executive Director	Bob Kautz
MCSC Director of Program Management	Gina Post
Commission Consultant	Joe Drago, CPA
Commission Consultant	Dr. Joe Mattos
MDOE Special Services	Leora Byras

School's Mission	Nurturing the next generation of leaders to become invaluable citizens at the heart of Maine's cultural, economic, and social well-being.
School's Vision	Providing a rigorous career and college preparatory curriculum and well-rounded arts education to enrich the lives of our students.

# Section 1: School Information

School Name	Maine Arts Academy (MeAA)
Address	11 Goldenrod Lane, Sidney, ME 04330

### **Governing Board**

Board President	Janna Townsend
Board Vice President	Sherry Gilbert
Board Secretary	Andrew Landry
Board Member	Timothy Rector
Board Member	Linda Warner
Board Member	James Gemmel
Board Member	Dick Durost

### Administrative Team

Head of School	Heather King
Assistance Head of School	Rachel Roberge
Special Education Administrator	Tina Spencer

Year Opened	2016
Years in Operation	5
Number of Sending Districts*	Pending
Grades Served	9 – 12
Enrollment*	Pending
Students on Waiting List*	Pending

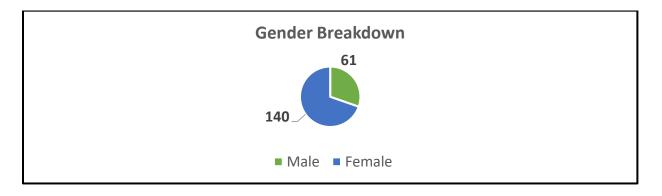
\*As of October 1, 2020, certified enrollment date

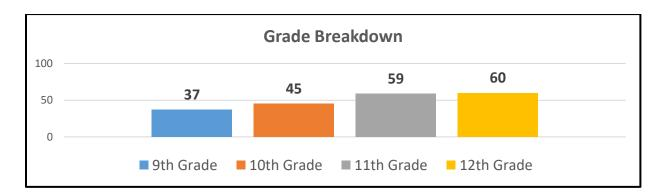
# Section 2: Indicator Summary Table

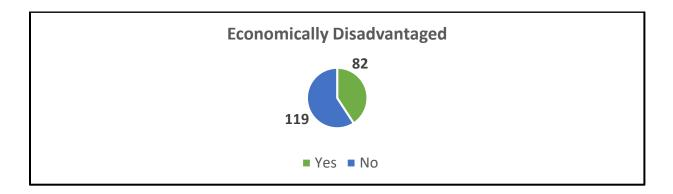
MeetsMeetsMeetsStudent Academic Proficiency (See Page 6)*Target 1*Target 2*Student Academic Growth (See Page 6)*Target 1*Target 2*Target 3*Target 4*Target 1*Target 2*Student Attendance (See Page 7)Target 1*Target 2*Target 1*Target 2*Target 3*Target 4*Target 4*Target 5*Target 7*Target 8*Target 9*Target 9*Target 1pendingTarget 1pendingTarget 1*Target 2* <th>Indicator</th> <th>Exceeds</th> <th>Meets</th> <th>Partially</th> <th>Does Not</th> <th>Other</th>	Indicator	Exceeds	Meets	Partially	Does Not	Other
Target 1Target 2Student Academic Growth (See Page 6)*Target 2Target 3*Target 4*Target 3*Target 4*Achievement Gaps (See Page 7)**Target 1*Target 2*Student Attendance (See Page 7)**Target 1X**Target 2X*Student Enrollment (See Page 8)X*Target 1X*Target 2X*Target 1Walting on DOE*Target 2Y*Target 3X*Target 4X*Target 5Y*Target 6Y*Target 7Y*Target 8Y*Target 9Y*Target 1Y*Target 2financial*Target 3audit*Governance Board Performance and Stewardship (See Page 9)*Target 1X*Target 1X*Target 1X*Target 1X*Target 2X*Target 3audit*Target 4X*Target 5X*Target 6X <th></th> <th></th> <th></th> <th>Meets</th> <th>Meet</th> <th></th>				Meets	Meet	
Interpret 1Image 1Target 2Image 1Student Academic Growth (See Page 6)Target 1Image 1Target 2Image 1Target 3Image 1Target 4Image 1Target 1Image 1Target 2Image 1Target 2Image 1Target 1Image 1Target 2Image 1Target 1Image 1Target 2Image 1Target 1Image 1Target 2Image 1Target 3Image 1Target 4Image 1Target 4Image 1Target 5Image 1Target 6Image 1Target 7Image 1Target 1Image 1Target 2Image 1Target 3Image 1Target 4Image 1Target 1Image 1Target 2Image 1Target 1Image 1Target 2Image 1 <td< td=""><td>Student Academic Proficiency (See Pag</td><td>ge 6)</td><td></td><td></td><td></td><td></td></td<>	Student Academic Proficiency (See Pag	ge 6)				
Student Academic Growth (see Page 6) <ul> <li>Target 1</li> <li>Target 2</li> <li>Target 3</li> <li>Target 4</li> <li>Target 4</li> <li>Target 4</li> <li>Target 7</li> <li>Target 1</li> <li>Target 7</li> <li>Target 1</li> <li>Target 1</li> <li>Target 1</li> <li>Target 1</li> <li>Target 1</li> <li>Target 1</li> <li>X</li> </ul> *     * <td>Target 1</td> <td></td> <td></td> <td></td> <td></td> <td>*</td>	Target 1					*
Target 1       *         Target 2       *         Target 3       *         Target 4       *         Achievement Gaps (See Page 7)       *         Target 1       *         Target 2       *         Target 1       *         Target 1       *         Target 1       *         Target 1       *         Target 2       *         Student Attendance (See Page 7)       *         Target 1       X         Target 2       X         Student Enrollment (See Page 8)       *         Target 1       X         Target 2       X         Post-Secondary Readiness (See Page 8)       *         Target 1       Waiting on DOE         Target 2       Waiting on DOE         Target 3       X         Target 4       X         Target 3       audit         Target 4       X         Target 1       pending         Target 2       financial         Target 3       audit         Governance Board Performance and Stewardship (See Page 9)         Target 1       X         Target 1       X <td>Target 2</td> <td></td> <td></td> <td></td> <td></td> <td>*</td>	Target 2					*
Inarget 1       Image 1       Image 1         Target 2       Image 1       Image 1         Target 4       Image 1       Image 1         Achievement Gaps (See Page 7)       Image 1       Image 1         Target 1       Image 1       Image 1         Target 2       Image 1       Image 1         Target 1       Image 1       Image 1         Target 2       Image 1       Image 1         Target 1       Image 1       Image 1         Target 2       Image 1       Image 1         Target 3       Image 1       Image 1         Target 4       Image 1       Image 1         Target 1       Image 1 <td>Student Academic Growth (See Page 6</td> <td>5)</td> <td></td> <td></td> <td></td> <td></td>	Student Academic Growth (See Page 6	5)				
Integet 2       Image 1       Image 1         Target 3       Image 1       Image 1         Target 1       Image 1       Image 1         Target 2       Image 1       Image 1         Target 1       Image 1       Image 1         Target 2       Image 1       Image 1         Target 2       Image 1       Image 1         Target 1       Image 1       Image 1         Target 2       Image 1       Image 1         Target 2       Image 1       Image 1         Target 1       Image 1       Image 1         Target 2       Image 1       Image 1         Post-Secondary Readiness (See Page 8)       Image 1       Image 1         Target 1       Image 1       Image 1       Image 1         Target 2       Image 1       Image 1       Image 1         Target 3       Image 1       Image 1       Image 1         Target 1       Image 1       Image 1       Image 1         Target 2       Image 3       Image 3       Image 3         Target 1       Image 3       Image 3       Image 3         Target 2       Image 3       Image 3       Image 3         Target 1       Image 4       <	Target 1					*
Target 4*Achievement Gaps (See Page 7)*Target 1*Target 2*Student Attendance (See Page 7)*Target 1X*Target 2XTarget 2X*Student Enrollment (See Page 8)*Target 1XTarget 2XTarget 1Y*Target 1Waiting on DOETarget 2Waiting on DOETarget 3XTarget 4XTarget 5*Target 6XTarget 7PendingTarget 8auditTarget 9auditTarget 1XTarget 2financialTarget 3auditTarget 4XScovernance Board Performance and Stewardship (See Page 9)Target 1XTarget 2XTarget 3auditTarget 1XTarget 1XTarget 2XTarget 1XTarget 1XTarget 2XSchool Social and Academic Climate (See Page 10)Target 3ATarget 4XStarget 3ATarget 4XTarget 4XTarget 1XTarget 3Target 4XTarget 4XStarget 5 </td <td>Target 2</td> <td></td> <td></td> <td></td> <td></td> <td>*</td>	Target 2					*
Iarget 4       Iarget 1       Iarget 1         Achievement Gaps (See Page 7)       *         Target 1       Iarget 1       *         Target 2       X       *         Student Attendance (See Page 7)       X       Iarget 1         Target 1       X       X         Target 2       X       Iarget 1         Target 1       X       Iarget 1         Target 2       X       Iarget 1         Target 1       X       Iarget 1         Target 2       X       Iarget 1         Target 1       X       Iarget 1         Target 2       X       Iarget 1         Target 3       X       Iarget 1         Target 4       X       Iarget 1         Target 3       X       Iarget 1         Target 4       X       Iarget 1         Target 1       Pending       Iarget 1         Target 2       Iniancial       Iarget 1         Governance and Stability (See Page 9)       Iarget 1       Iarget 1         Target 1       X       Iarget 1       Iarget 1         Adequacy of Facilities Management (See Page 10)       Iarget 1       Iarget 1       Iarget 1         School Soc	Target 3					*
Target 1*Target 2*Student Attendance (See Page 7)Target 1XTarget 2XTarget 2XTarget 1XTarget 1XTarget 2XStudent Enrollment (See Page 8)Target 1XTarget 2XPost-Secondary Readiness (See Page 8)Target 1Waiting on DOETarget 2Waiting on DDETarget 3XTarget 4XTarget 5XTarget 6XTarget 7PendingTarget 1pendingTarget 2financialTarget 3auditTarget 1auditTarget 2financialTarget 3auditTarget 4XStarget 5Target 1XCovernance Board Performance and Stewardship (See Page 9)Target 1XTarget 2XTarget 1XTarget 2XTarget 1XTarget 1XTarget 1XTarget 1XTarget 2XSchool Social and Academic Climate (See Page 10)Target 1XTarget 3iTarget 1XTarget 3iTarget 3iTarget 4XTarget 3iTarget 4XTarget 4XTarget 4XTarget 4XTarget 4X	Target 4					*
Target 2Student Attendance (see Page 7)Target 1XTarget 2XStudent Enrollment (see Page 8)Target 1XTarget 2XTarget 1XTarget 1Valting on DOETarget 1Waiting on DOETarget 2Waiting on DOETarget 3XTarget 4XTarget 5Target 6XTarget 7PoendingTarget 8XTarget 9Target 9Target 1PendingTarget 1PendingTarget 2financialTarget 3auditGovernance Board Performance and Stwardship (see Page 9)Target 1XTarget 2XAdequacy of Facilities Management (see Page 10)Target 1XTarget 2XSchool Social and Academic Climate (see Page 10)Target 1XTarget 3Target 3School Social and Academic Climate (see Page 10)Target 3Target 3Target 3Target 3Target 4XTarget 3Target 3Target 4XTarget 3XXXXXXXXXXXXX <tr< td=""><td>Achievement Gaps (See Page 7)</td><td></td><td></td><td></td><td></td><td></td></tr<>	Achievement Gaps (See Page 7)					
Student Attendance (see Page 7)       X         Target 1       X       X         Target 2       X       X         Student Enrollment (see Page 8)       X       X         Target 1       X       A         Target 2       X       A         Post-Secondary Readiness (See Page 8)       X       A         Target 2       Waiting on DOE       A         Target 3       X       A         Target 4       X       A         Target 3       X       A         Target 4       X       A         Financial Performance and Stability (See Page 9)       A         Target 1       pending       A         Target 2       financial       A         Governance Board Performance and Stewardship (See Page 9)       A       A         Target 1       X       A       A         Target 2       X       A       A         Adequacy of Facilities Management (See Page 10)       X       A       A         Target 1       X       A       A       A         School Social and Academic Climate (See Page 10)       X       A       A         Target 1       X       A       A<	Target 1					*
Student Attendance (See Page 7)       X         Target 1       X         Target 2       X         Student Enrollment (See Page 8)       X         Target 1       X         Target 2       X         Post-Secondary Readiness (See Page 8)       X         Target 1       Waiting on DOE         Target 2       Waiting on DOE         Target 3       X         Target 4       X         Target 5       Y         Financial Performance and Stability (See Page 9)         Target 1       pending         Target 2       financial         Target 3       audit         Governance Board Performance and Stewardship (See Page 9)         Target 1       X         Target 2       X         Adequacy of Facilities Management (See Page 10)         Target 1       X         Target 2       X         School Social and Academic Climate (See Page 10)         Target 1       X         Target 2       X         School Social and Academic Climate (See Page 10)         Target 1       X         Target 2       X         School Social and Academic Climate (See Page 10)         Target 3 </td <td></td> <td></td> <td></td> <td></td> <td></td> <td>*</td>						*
Target 1XTarget 2XStudent Enrollment (See Page 8)Target 1XTarget 2XTarget 2XPost-Secondary Readiness (See Page 8)Target 2Waiting on DOETarget 2Waiting on DOETarget 3XTarget 4XTarget 1Waiting on DOETarget 3XTarget 4XTarget 5XFinancial Performance and Stability (See Page 9)Target 1pendingTarget 2financialTarget 3auditGovernance Board Performance and Stewardship (See Page 9)Target 1XTarget 2XAdequacy of Facilities Management (See Page 10)Target 1XTarget 1XTarget 1XSchool Social and Academic Climate (See Page 10)Target 2XTarget 3Adequacy of Facilities Management (See Page 10)Target 1XTarget 2XTarget 3Adequacy of Facilities Management (See Page 10)Target 1XTarget 2XAdequacy of Facilities Management (See Page 10)Target 3XXXXXXXXXXXXXXXX <td></td> <td></td> <td></td> <td></td> <td></td> <td></td>						
Target 2XXStudent Enrollment (See Page 8)Target 1XTarget 2XPost-Secondary Readiness (See Page 8)Target 1Waiting on DOETarget 1Waiting on DOETarget 2Waiting on DOETarget 3XTarget 4XTarget 4XTarget 1pendingTarget 1pendingTarget 2financialTarget 1pendingTarget 2financialTarget 3auditGovernance Board Performance and Stewardship (See Page 9)Target 1XTarget 2XTarget 1XTarget 2XSchool Social and Academic Climate (See Page 10)Target 2XTarget 3Adena Academic Climate (See Page 10)Target 1XXTarget 2XXXXXXXXXXXXXXXX </td <td></td> <td></td> <td></td> <td></td> <td>X</td> <td></td>					X	
Student Enrollment (See Page 8)       X          Target 1       X          Target 2       X          Post-Secondary Readiness (See Page 8)           Target 1       Waiting on DOE           Target 2       Waiting on DOE            Target 3       X             Target 4       X				Х		
Target 1XImage: 1Target 2XImage: 1Post-Secondary Readiness (See Page 8)Target 1Waiting on DOETarget 2Waiting on DOETarget 3XTarget 4XTarget 4XFinancial Performance and Stability (See Page 9)Target 1pendingTarget 2financialTarget 3auditGovernance Board Performance and Stewardship (See Page 9)Target 1xTarget 2financialTarget 3auditGovernance Board Performance and Stewardship (See Page 9)Target 1XTarget 2XSchool Social and Academic Climate (See Page 10)Target 1XTarget 2xTarget 3Target 4XAdequacy of Facilities Management (See Page 10)Target 2XTarget 3Target 4XTarget 4XTarget 5XTarget 4XXXXXXXXXXXXXXXXXXXXXXXXXXXXXXX <td></td> <td></td> <td></td> <td></td> <td></td> <td></td>						
Target 2XImage 1Image 1Post-Secondary Readiness (See Page 8)Vaiting on DOEImage 1Target 1Waiting on DOEImage 1Target 2Waiting on DOEImage 1Target 3XImage 1Target 4XImage 1Financial Performance and Stability (See Page 9)Image 1Target 1pendingImage 1Target 2financialImage 1Target 3auditImage 1Governance Board Performance and Stewardship (See Page 9)Image 1Target 1XImage 1Target 2XImage 1Adequacy of Facilities Management (See Page 10)Image 1Target 1XImage 1School Social and Academic Climate (See Page 10)Image 1Target 2XImage 1Target 3Image 1Target 4Image 1Target 5Image 1Target 4Image 1Target 3Image 1Target 4Image 1			X			
Post-Secondary Readiness (See Page 8)Target 1Waiting on DOETarget 2Waiting on DOETarget 3XTarget 4XFinancial Performance and Stability (See Page 9)Target 1pendingTarget 2financialTarget 3auditGovernance Board Performance and Stability (See Page 9)Target 1XGovernance Board Performance and Stewardship (See Page 9)Target 1XAdequacy of Facilities Management (See Page 10)Target 1XTarget 2XSchool Social and Academic Climate (See Page 10)Target 1XTarget 2XTarget 3Target 4XTarget 5Target 4XTarget 5Target 4Target 4Target 5Target 4Target 4Target 4Target 4Target 4		х				
Target 1Waiting on DOEIncomeTarget 2Waiting on DOEIncomeTarget 3XIncomeTarget 4XIncomeFinancial Performance and Stability (See Page 9)IncomeIncomeTarget 1pendingIncomeIncomeTarget 2financialIncomeIncomeTarget 3auditIncomeIncomeGovernance Board Performance and Stewardship (See Page 9)IncomeIncomeTarget 1XIncomeIncomeTarget 2XIncomeIncomeTarget 1XIncomeIncomeAdequacy of Facilities Management (See Page 10)IncomeIncomeTarget 1XIncomeIncomeSchool Social and Academic Climate (See Page 10)IncomeIncomeTarget 1XIncomeIncomeTarget 1XIncomeIncomeTarget 1XIncomeIncomeTarget 1XIncomeIncomeTarget 1XIncomeIncomeTarget 2IncomeIncomeIncomeTarget 3IncomeIncomeIncomeTarget 3IncomeIncomeIncomeTarget 3IncomeIncomeIncomeTarget 3IncomeIncomeIncomeTarget 3IncomeIncomeIncomeTarget 4IncomeIncomeIncomeTarget 4IncomeIncomeIncomeIncomeIncome		;)				
Target 2Waiting on DOEImageTarget 3XImageTarget 4XImageFinancial Performance and Stability (See Page 9)ImageImageTarget 1pendingImageImageTarget 2financialImageImageTarget 3auditImageImageGovernance Board Performance and Stewardship (See Page 9)ImageImageTarget 1XImageImageTarget 2XImageImageAdequacy of Facilities Management (See Page 10)ImageImageTarget 1XImageImageTarget 2XImageImageSchool Social and Academic Climate (See Page 10)ImageImageTarget 1XImageImageTarget 1XImageImageTarget 1XImageImageTarget 1XImageImageTarget 1XImageImageTarget 1XImageImageTarget 1XImageImageTarget 1XImageImageTarget 2ImageImageImageTarget 3ImageImageImageTarget 4ImageImageImageTarget 4ImageImageImageTarget 4ImageImageImageTarget 4ImageImageImageTarget 4ImageImageImageTarget 4Image <t< td=""><td></td><td>-</td><td>Waiting on DOE</td><td></td><td></td><td></td></t<>		-	Waiting on DOE			
Target 3XImage 4Target 4XImage 4Financial Performance and Stability (See Page 9)Image 1Target 1pendingImage 1Target 3auditImage 1Governance Board Performance and Stewardship (See Page 9)Image 1Target 1XImage 1Target 2XImage 1Adequacy of Facilities Management (See Page 10)Image 1Target 1XImage 1Target 2XImage 1School Social and Academic Climate (See Page 10)Image 1Target 1XImage 1Target 1XTarget 1XTarget 1XTarget 1XTarget 1XTarget 1XTarget 1XTarget 1XTarget 1XTarget 2Image 1Target 3Image 1Target 4Image 1Target 4Image 1Target 4Image 1Target 4Image 1Target 4Image 1Target 4Image 2Target 4 </td <td>Target 2</td> <td></td> <td>Waiting on DOE</td> <td></td> <td></td> <td></td>	Target 2		Waiting on DOE			
Target 4XImage: 1Financial Performance and Stability (See Page 9)pendingImage: 1Target 1pendingImage: 1Target 2financialImage: 1Target 3auditImage: 1Governance Board Performance and Stewardship (See Page 9)Image: 1Target 1XImage: 1Target 2XImage: 1Target 1XImage: 1Adequacy of Facilities Management (See Page 10)Image: 1Target 1XImage: 1Target 2XImage: 1School Social and Academic Climate (See Page 10)Image: 1Target 1XImage: 1Target 1XImage: 1Target 1XImage: 1Target 1XImage: 1Target 2Image: 1Target 3Image: 1Target 4Image: 1Target 4Image: 1				Х		
Financial Performance and Stability (See Page 9)Target 1pendingTarget 2financialTarget 3auditGovernance Board Performance and Stewardship (See Page 9)Target 1XTarget 2XTarget 1XAdequacy of Facilities Management (See Page 10)Target 1XTarget 2XSchool Social and Academic Climate (See Page 10)Target 1XTarget 2XTarget 3Target 4			Х			
Target 1pendingImage 1Target 2financialImage 1Target 3auditImage 1Severnance Board Performance and Stewardship (See Page 9)Target 1XTarget 1Target 2XAdequacy of Facilities Management (See Page 10)Target 1XTarget 2XSchool Social and Academic Climate (See Page 10)Target 1XTarget 2XSchool Social and Academic Climate (See Page 10)Target 1XTarget 2XTarget 3XTarget 4X		ee Page 9)				
Target 2financialImage: 1Target 3auditImage: 1Governance Board Performance and Stewardship (See Page 9)Target 1XImage: 1Target 2XImage: 1Target 2XImage: 1Adequacy of Facilities Management (See Page 10)XImage: 1Target 1XImage: 1Target 1XImage: 1Target 2XImage: 1School Social and Academic Climate (See Page 10)XTarget 1XImage: 1Target 1XImage: 1Target 1XImage: 1Target 1XImage: 1Target 2Image: 1Image: 1Target 3Image: 1Image: 1Target 4Image: 1Image: 1	-		pending			
Target 3auditauditGovernance Board Performance and Stewardship (See Page 9)Target 1XImage: Colspan="2">XTarget 2XImage: Colspan="2">XAdequacy of Facilities Management (See Page 10)Target 1XImage: Colspan="2">XTarget 1XImage: Colspan="2">XSchool Social and Academic Climate (See Page 10)Target 1XImage: Colspan="2">XTarget 2XImage: Colspan="2">XSchool Social and Academic Climate (See Page 10)XImage: Colspan="2">XTarget 1XImage: Colspan="2">XTarget 1XImage: Colspan="2">XTarget 1XImage: Colspan="2">XTarget 2XImage: Colspan="2">XTarget 3XImage: Colspan="2">XTarget 4XImage: Colspan="2">XTarget 4XImage: Colspan="2">XXXImage: Colspan="2">XXXXImage: Colspan="2">XXXXXX <td>-</td> <td></td> <td></td> <td></td> <td></td> <td></td>	-					
Governance Board Performance and Stewardship (See Page 9)Target 1XTarget 2XAdequacy of Facilities Management (See Page 10)Target 1XTarget 2XSchool Social and Academic Climate (See Page 10)Target 1XTarget 2XTarget 3Target 4Target 4			+			
Target 1XImage: Constraint of the sector of the sect		tewardship (				
Target 2XImage: Constraint of the sector of the sect						
Adequacy of Facilities Management (See Page 10)Target 1XTarget 2XSchool Social and Academic Climate (See Page 10)Target 1XTarget 2Target 3Target 4			X			
Target 1XImage: 1Target 2XImage: 1School Social and Academic Climate (See Page 10)School Social and Academic Climate (See Page 10)Image: 1Target 1XImage: 1Target 2Image: 1Target 3Image: 1Target 4Image: 1Target 4Image: 1Target 4Image: 1Image: 2Image: 1Image: 3Image: 1Image: 4Image: 1 <td></td> <td>ee Page 10)</td> <td>· ·</td> <td></td> <td></td> <td></td>		ee Page 10)	· ·			
Target 2XSchool Social and Academic Climate (See Page 10)Target 1XTarget 2*Target 3*Target 4*		J7	X			
School Social and Academic Climate (See Page 10)Target 1XTarget 2X*Target 3***Target 4***						
Target 1XTarget 2*Target 3*Target 4*		See Paae 10)				
Target 2*Target 3*Target 4*			x			
Target 3*Target 4*						*
Target 4 *						*
			+			*
	Target 5		x			

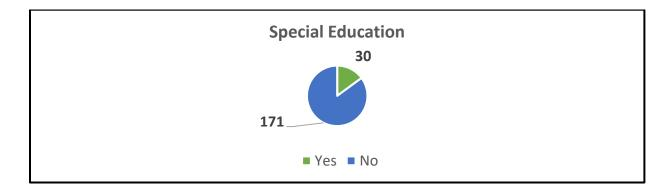
\*Due to COVID-19 and school facility closures, many assessments and evaluations were not given.

# Section 3: Demographics 2019-2020









# Section 4: Student Academic Proficiency

Measure	Target	Results	
Proficiency on State	Report Results	Due to the COVID-19	NA
Assessments in Reading		pandemic, the Maine	
Proficiency on State	Report Results	Department of Education	NA
Assessments in Math		applied for, and received,	
		waivers that eliminate	
		state assessment	
		requirements for this	
		year.	

# Section 5: Student Academic Growth

Measure	Target	Results	
Students will show progress in	Students will show progress in	Due to the COVID-19	NA
their learning through growth	their learning through growth	pandemic, spring	
in their NWEA scores in math	in their NWEA RIT scores from	assessments were	
from fall to spring of each	fall to spring of each school	cancelled. Due to this	
school year.	year.	cancellation, no growth	
Students will show progress in	Students will show progress in	data are available to	NA
their learning through growth	their learning through growth	report.	
in their NWEA scores in math	in their NWEA RIT scores from		
from fall to spring of each	fall to spring of each school		
school year.	year.		
Growth on NWEA as measured	School will meet goal of 70% of		NA
by projected growth on MAP	eligible students meeting their		
assessment	projected growth on NWEA		
	ELA reading and language by		
	the end of the school year		
	2021–2022.		
Growth on NWEA as measured	School will meet goal of 70% of		NA
by projected growth on MAP	eligible students will meet their		
assessment	projected growth on NWEA		
	math by the end of the school		
	year 2021-2022.		

### Section 6: Achievement Gaps

Subgroups must have at least ten students to be reportable. Subgroups may not be combined to create a super-subgroup.

Measure	Target	Results	
Achievement gaps in	The school will provide	Due to the COVID-19	NA
proficiency between major	evidence of closing	pandemic, the Maine	
subgroups on the Maine state	achievement gaps between	Department of Education	
assessment	major subgroups (EL, special	applied for, and received,	
	education, gender, ED, 504,	waivers that eliminate state	
	ethnic and racial minorities).	assessment requirements for	
		this year.	
Achievement gaps in growth	The school will provide	Due to the COVID-19	NA
between major subgroups on	evidence of closing	pandemic, the spring NWEA	
the NWEA	achievement gaps between	test window was cancelled.	
	major subgroups (EL, special	Due to this cancellation, no	
	education, gender, ED, 504,	growth data are available to	
	ethnic and racial minorities).	report.	

### Section 7: Student Attendance

Measure	Target	Results	
Chronic absenteeism	Schools will have 10% or fewer students classified as chronically absent on the last day of school. (Through March 13, 2020)	49.04% of students were chronically absent as of March 13, 2020.	Did Not Meet
Average Daily Attendance	Schools will have an average daily attendance rate in grades 9–12 of 91% or higher. (Through March 13, 2020)	The average daily attendance rate through March 13, 2020 was 87.45%.	Partially Met

The Chronic Absenteeism rate certified with the Maine Department of Education for SY '19 - '20 was 49.04%. However, the school's Student Information System reported 7.69% Chronically Absent. Both the school and the MCSC communicated with the Maine Department of Education (MDOE) regarding the discrepancy, which was unable to be resolved, due to the school having certified the data it the MDOE system. The school will work with the MDOE during SY '20 – '21 to ensure that inaccurate data are not certified by the school and that data are correct before being finalized.

# Section 8: Student Enrollment

Measure	Target	Results	
Enrollment throughout	85% or more of eligible students	88% of eligible students	Met
the school year	enrolled on the last day of school	enrolled on the last day of	
	will be the same students who	school were the same	
	were enrolled on state student	students who were enrolled	
	count day <sup>1</sup>	on state student count day.	
Recurrent enrollment	85% or more of eligible students	96% of eligible students	Exceeded
from one year to the	enrolled on the last day of school	enrolled on the last day of	
next	will have completed an Intent to	school completed an Intent	
	reenroll form for the next school	to reenroll form for the	
	year.	next school year	

### Section 9: Post-Secondary Readiness

Measure	Target	Result	
4-year high school	Schools will meet MDOE annual goal.	XX% 4-year graduation	*Awaiting
graduation rate	2020- 87.74%	rate	DOE Release
(current cohort, ACGR)			of Data
5 and 6-year average	Schools will meet MDOE annual goal.	XX% 5 and 6-year	*Awaiting
high school graduation	2020- 89.74%	graduation rate	DOE Release
rate (previous 2 years'			of Data
cohorts averaged)			
Of students in their	At the end of their graduating year, 70%	At the end of their	Partially Met
graduating year,	of the school's eligible students will have	graduating year, 63%	
percent participation in	participated in at least one post-	of the school's eligible	
post-secondary	secondary activity such as (and not	students participated	
readiness	limited to) college course, Advanced	in at least one post-	
opportunities	Placement course, certificate program, or	secondary.	
	internship.		
Success rate of	70% of the school's students who	70% of the school's	Met
students participating	participated in at least one post-	students who	
in post-secondary	secondary activity such as (and not	participated in at least	
readiness	limited to) college course, Advanced	one post-secondary	
opportunities	Placement course, certificate program, or	activity completed it	
	internship will complete it successfully.	successfully.	

<sup>&</sup>lt;sup>1</sup> State student count day of October 1 was extended to late November.

<sup>\*</sup>Once data are released by the DOE and received by the Maine Charter School Commission, an addendum updating Post-Secondary Readiness (Targets 1 and 2) will be issued.

MeAA Annual Monitoring Report – Approved 1/12/21

### Section 10: Financial Performance and Stability

Measure	Target	Results	
Near Term Measures a) Current Ratio b) Unrestricted Days Cash on Hand	School evaluates its Near-Term Financial Health using the Financial Performance and Stability outline provided by the Commission.	Near-Term Financial Health was reviewed by the Commission using the Financial Performance and Stability outline.	Pending Financial Audit
Sustainability Measures a) Total Margin b) Debt to asset ratio	School evaluates its Financial Sustainability using the Financial Performance and Stability outline provided by the Commission.	The Financial Sustainability was reviewed by the Commission using the Financial Performance and Stability outline.	Pending Financial Audit
The school has an annual financial audit conducted. audit and management letter are submitted to the commission. Audit has no material findings or misstatements.	Unmodified opinion on [consolidated] financial statements: no material weaknesses, significant deficiencies or reportable instances of noncompliance and other matters identified in the other information accompanying the auditor's report on financial statements or in the auditor's report on internal control over financial reporting and on compliance and other matters.	Review by Commission showed no concerns.	Pending Financial Audit

\*Once the FY20 financial audit is received and reviewed by the Maine Charter School Commission, an addendum updating Financial Performance and Sustainability will be issued.

### Section 11: Governance Board Performance and Stewardship

Measure	Target	Results	
Public Accountability:	The Governing Board will	The Governing Board	Exceeded
Transparent, responsive, and	hold a minimum of 6	held 11 meetings during	
legally compliant Board	meetings per school year.	the school year.	
operation.			
Public Accountability:	Timely publication of Board	Board meeting agendas	Met
Transparent, responsive, and	meeting agendas and	and minutes were timely	
legally compliant Board	minutes upon approval.	published.	
operation.			

# Section 12: Adequacy of Facilities Management

Measure	Target	Results	
Meet Local and State requirements	The school certifies that its facility (or facilities) meet all local and state requirements for public school facilities.	The school certified that its facility (or facilities) meet all local and state requirements for public school facilities.	Met
Capital Improvement Plan	The school has a current capital improvement plan approved by its governing board.	The school has a current capital improvement plan approved by its governing board.	Met

# Section 13: School Social and Academic Climate

Measure	Target	Results	
Reporting of behavior incidents	The school will follow the Maine DOE required reporting for incidents of behavior.	The school reported incidents of behavior as required by Maine DOE.	Met
Panorama Survey- Family Participation	40% of families will participate in the Panorama survey.	Due to the COVID-19 pandemic, Panorama Surveys were not	NA
Panorama Survey- Student Participation	65% of eligible students will Participate in the Panorama survey.	administered during the 2019-20 school year.	NA
Panorama Survey- Teacher/Staff Participation	70% of teachers/staff will participate in the Panorama survey.		NA
Panorama Survey	Annually, the school will review its spring Panorama Education results and develop an action plan for the following school year to address areas for continued improvement. Plan and outcome will be submitted to the Commission in September.	The school reviewed its Panorama Education survey results and developed an action plan to address areas for continued improvement and submitted the plan to the Commission in September 2019 as required.	Met

### Section 14: Site Visit Report

# Maine Charter School Commission

### **Monitoring Site Visit Report**

REPORT DATE:	September 25, 2020
SCHOOL NAME:	Maine Arts Academy (MEAA)
ADDRESS:	11 Goldenrod Lane, Sidney, Maine 04330
GRADES SERVED:	Grades 9 – 12
ENROLLMENT:	199 (school reported as of 9-9-20)
YEAR OPENED:	2016

#### Monitoring Site Visit Purpose

The primary purpose of site visits is to inform authorizer decisions, both imminent, such as assessing a school's readiness to open, and longitudinal, when a visit is undertaken mid-term as part of routine monitoring.

The purpose of monitoring visits is to gauge the overall progress a school is making toward the goals outlined in its charter. In most cases, the authorizer will already possess some quantitative data about that progress – test scores, attendance rates, and other annual outcomes, so a monitoring visit can help explain the context behind that data and explore the school's fidelity to its approved program.

Site visits are a mechanism for collecting additional evidence regarding a school's performance against the expectations memorialized in its contract and contribute to the body of data authorizers utilize to ultimately make renewal recommendations. They also provide staff with the opportunity to review and analyze documentation that may be better understood on-site, such as factors impacting attendance, or rates of academic growth across subgroups. Site visits can also provide a basis for authorizer judgment or intervention where there is limited state assessment data yet available.

### Monitoring Site Visit Process

Monitoring Site Visits are based on both the criteria set forth in the school's performance framework and the school's alignment with its mission. The categories in the performance framework are student achievement, academic and support programs, school climate and family engagement, school leadership, governance, and finance. Note: Classroom observations and school walk-throughs were not conducted due to social-distancing during COVID-19.

The following individuals participated in the monitoring site visits (via Zoom):

- Bob Kautz, Executive Director
- Gina Post, Director of Program Management
- John Bird, MCSC Commission Member/School Liaison
- Dr. Joseph Mattos, MCSC Consultant
- Joseph Drago, CPA, MCSC Finance Consultant
- Leora Byras, MDOE, Special Services
- Amy Allen, Support Coordinator, Maine Charter School Commission

The monitoring site visits were conducted virtually by Zoom on September 23rd (Board and Administration), September 24th (Parents), and on September 25th (Teachers/Staff and Students).

Team members used the Site Visit Manual to plan for and conduct the visit. Prior to the site visit, team members reviewed documents and other information related to the school's mission and performance framework.

Key documents and other information reviewed by the team prior to and at the time of visiting included:

- Renewal Application
- Year 4 Performance Report
- o School calendar
- o Current enrollment and demographics
- Staff roster
- o Current organizational chart
- o Board meeting minutes
- Board member meeting attendance
- School's strategic plan [AS APPLICABLE]
- Current Education Service Provider contract [AS APPLICABLE]
- Professional Development calendar and agendas [AS APPLICABLE]
- Staff evaluation tool
- o Administrator evaluation tool used by governing board
- Panorama school climate survey results
- o School's self-assessment
- Previous year's monitoring report [AS APPLICABLE]
- School's performance framework
- Copies of current recruitment materials
- Student enrollment application

Meetings were held with school leadership and governance via video conferencing. A standard set of questions, as per MCSC manual, as well as school specific questions were discussed during the visit. Group interviews held by the team included:

- MeAA Leadership Team:
  - Heather King, Head of School
    - Rachel Roberge, Assistant Head of School
- MeAA Governing Board:
  - o Janna Townsend, President
  - Sherri Gilbert, Board Member
  - Timothy Rector, Board Member
  - Linda Warner, Board Member
  - Jim Gemmell, Board Member
- Teachers and Staff: 20
- Students: Approximately 35 students [Grades 9-12]
- Parents/Families: 3 [Grades 9, 11 and 12]

#### Monitoring Site Visit Findings

- A. Mission Alignment
  - MEAA has submitted an amendment to revise its Mission and Vision. The Board's reason for this revision is to more succinctly state MEAA's purpose. The Board believes the present mission and vision are wordy and unclear.
  - Specific to MEAA's current mission, MEAA students display their artistic talents throughout Central Maine communities via plays, band and chorus performances, art shows, etc.
- B. Student Achievement
  - Due to the COVID -19 Pandemic, MEA and NWEA assessment were not administered, subsequently there were no proficiency or growth data available for '19-'20.
  - MEAA's Year 4 Performance Report showed that MEAA students had "met" the standard for Academic Proficiency during the prior two years ('17-'18 and '18-'19), and "met" the standard for Student Academic Growth in '18-'19.
  - MEAA's Year 4 Performance Report also disclosed that MEAA had "met" the standard for Post-Secondary Readiness over the past 4 years.
  - MEAA has added resources for improving student learning which have included providing in-class Title I support, adding a part-time math teacher, and refining their Response to Intervention program. However, no data were presented demonstrating what impact these resources had on student learning.
- C. School Climate and Family Engagement
  - Student Focus Group
    - Students report that their teachers expect them to be respectful, kind, responsible, and to participate in class.
    - Students report that teachers want them to do their best.
    - Students report strong and positive student-teacher relationships.
    - Students report that teachers are helpful with schoolwork as well as personal issues.
    - o Students report that their teachers understand different learning styles.
    - Students report that their teachers understand and appreciate them in a wholistic way.
    - Students report that teachers are good listeners and willing to help when they ask for it.
    - Students report feeling safe and comfortable at the school and that this contributed to a better overall learning experience as compared to previous schools they had attended.
    - Students report little to no bullying and that student behavior is not monitored just by teachers, but by students too.
    - Students report a sense of community/family at the school.
    - $\circ$   $\;$  Students report that if there are issues, they are resolved with conversations.
    - Students report feeling prepared for their future.
    - When asked if they could change anything to improve the school, students reported wanting sex education, a library, and sports teams or clubs.

- Parent Focus Group
  - Parents report being happy with MeAA in terms of academics and social supports.
  - Parents report having received communication from the school through multiple methods.
  - o Parents report feeling their students are safe and respected at school.
  - $\circ$   $\;$   $\;$  Parents appreciate the fact that students feel comfortable being themselves.
- Teacher and Staff Focus Group
  - Teachers report not receiving formal evaluations and that a tool is in the process of being adopted for use during school year 2020-'21.
  - Teachers had varying levels of understanding and comfort with a standardsbased curriculum.
  - Teachers report feeling supported by the Special Education Department.
  - Teachers report collaborating to teach academic subjects through the arts.
  - When asked if they could change anything to improve the school, teachers and staff report wanting more storage and appropriate teaching space, support with standards and standards-based instruction, and more time to collaborate amongst themselves.
  - Staff expressed a concern as to whether administration would have the time to complete the teacher evaluation program.
- D. School Leadership
  - MEAA has added to its school administrative structure the position of Assistant Head of School. The primary responsibility of this position is to assist the Head of School with instructional leadership, curriculum development, school budget, and other management duties and functions.
  - The primary focus of discussions with school leadership centered on the *Considerations for Charter Renewal,* which were included in the *Year 4 Performance Report* but not addressed in MEAA's Application for Renewal. These areas included:
    - A Standards-Based System for Curriculum, Instruction, Assessment, and Reporting – School administration stated that they have moved to a standardsbased model, which is essentially what they were doing except for the reporting component. The school reported work had been done during the past school year to map standards to all courses, with "power standards" being identified. The Review Team requested copies of the ELA and Math curriculum and power standards.
    - Teacher Supervision and Evaluation MEAA teachers and administration worked together to revise the current teacher evaluation. The proposed new model uses a limited number of teaching standards (based on Marzano's Teaching Standards). It also includes specific processes, protocols, and schedules for conducting both informal classroom "walkthroughs" and formal written evaluations.
    - Staff Turnover Several staff members left during the '19-'20 school year.
       School administration believes the reason for these resignations was related to the change in administration. Exit interviews were not conducted with

individuals who left in '19-'20. The school reported having an exit interview plan in place moving forward.

Student Attendance and Chronic Absenteeism – Student attendance and chronic absenteeism have been a concern over the past several years, with MEAA not meeting the Student Attendance standard listed in the Performance Framework in '16-'17, '17-'18, and '18-'19. However, MEAA did manage to reduce the Chronic Absenteeism percentage each year for the past 4 years. For the '19-'20 school year, MEAA and MDOE are reporting a different percentage for Chronic Absenteeism. MEAA reports 14% and MDOE reports 49.04%. MDOE will be providing training regarding reporting chronic absenteeism information. MEAA staff will attend this training.

#### E. Governance

- The Board is pleased with its new Head of School and Finance Director, who it believes have the knowledge and skills to perform the job responsibilities in a credible manner.
- Like discussions with school leadership, the focus of conversations was based on the *Considerations for Charter Renewal*, which were included in the *Year 4 Performance Report*, but not addressed in MEAA's Application for Renewal. These areas included:
  - Employee Turnover Concerns were expressed regarding the turnover in staff in '19-'20. MEAA's Self-Assessment stated that "challenges arose with administration and the finance office which influenced a small amount of staff to leave." Reasons provided to explain this turnover were the performances of the past Head of School and Director of School Finance. Exit interviews were not conducted with the individuals who resigned. To follow up on the identified issues the school hired a forensic accountant, lawyer, and human resources consultant to investigate further on behalf of the board.
  - Procedures for Handling Complaints The Board reported that a protocol is now included in the MEAA's handbook that explains the process for filing a complaint, which starts at the school level. Board members stated that they do not have anyone on staff to handle HR functions, but contracts with an individual (outside of MEAA) to handle HR issues that reach the Board level. The current protocol and language in the handbook do not mention reporting complaints to the Maine Charter School Commission, which is a requirement per the charter contract. The school reported language would be added to the handbook that includes notifying the MCSC as part of the complaint process.
  - In the Weeds There was discussion regarding Board members micro-managing or getting involved in aspects of the day to day operation at MEAA. It has been observed, that when necessary, the Board provides guidance and oversight. Board members were reminded that their Board policies (BBA Board Powers and Responsibilities, BBAA Board Member Authority and Responsibilities, BCA Board Members Code of Ethics) limit their authority and actions solely to Board related issues.
  - Mentoring School Leadership The Board has identified a mentor to provide support and guidance for MEAA's Head of School. The Board chairperson explained that selection of this mentor was not conducted as a formal process with a Request for Proposals (RFP), but informally considered options that the Head of School agreed with.

- It was noted that MEAA's Minimum Contractual Enrollment per its charter contract is 216 and that current enrollment information shows an enrollment of 195 students in NEO.
- F. Finance
  - In dealing with past finance issues and problems, the Board stated that it needs to be better informed regarding its understanding and oversight of the MEAA budget (revenues, expenses, funding sources, reports, etc.).
  - The Board reported it is pleased with the work of the new Finance Director, who is providing Board members with more detailed and understandable finance information in a timely manner.
  - Board members expressed concern that MEAA had been sent a letter stating that the Board was in violation of its charter by applying for a Payroll Protection Program (PPP) loan. The MCSC Executive Director explained to the Board the reasons this letter had been sent to all Charter Schools who had applied for these PPP monies.
  - Recommendations made to the Board regarding MEAA finances and process included:
    - $\circ$  Looking aggressively for other sources of fund (grants, charitable contributions, etc.) to fill holes in budget.
    - Needing to establish a formal agenda for Finance Committee meetings, whereby good protocols and policies are in place.
    - Consider creating "reserve accounts" with excess funds for capital improvements, special education, etc.
    - $\circ$  Encouraging Board members who do not have a good understanding of MEAA finances to meet one on one with the Director of Finance.
      - MEAA will revise its projected budget to include the Year 3 award of a \$220,000 federal grant. The school reported these funds will be used to purchase a van, musical instruments and a greenhouse.
  - Recommend a standardized and clearer Finance Committee agenda and report for the board.
  - Continue to regularly review/renegotiate ESP contract regarding pricing, delivery, and elements that might be better handled by the school and consider stopping services that are seldom used/low value.
  - Start a Facilities Committee consider ad hoc memberships from the broader engineering and architect community.
  - Review the important Charter Contract sections as a Board meeting activity.
  - Initiate, prepare and update long range planning that includes facilities.
  - Annual depreciation expense is significant and as such monthly financial statements, annual budgets and plans need to reflect depreciation.
  - Avoid adding debt work on an annual fund, a capital campaign, a scholarship fund, a professional development fund, etc.
  - Beware of deficit spending have a plan for what you will do live within your funding.
  - Consider designating a porting of net assets for capital improvements/repairs, special education, etc.

### Section 15: Mission and Vision Implementation Evidence and Results (See Page 2 for School's Mission and Vision)

Maine Arts Academy programming aligns with its mission and vision with its emphasis on multifaceted, leveled courses in visual art, theater, voice, photography, film, dance, and numerous instrumental courses including band, strings, guitar, piano, and percussion.

Academic teachers build their units, lesson plans, assessments and activities around the Maine Learning Results and the Common Core State Standards. Art classes use the National Arts Standards to create their curriculums. Students write and produce their own work at MEAA. Maine Arts Academy offers a full range of secondary courses including introductory and honors levels in nearly all subject areas. Students are encouraged to take dual enrollment college courses during their junior and senior years. The arts course selections are offered five days per week with the Tuesday/Thursday classes purposely offering extended instructional time for more advanced and in-depth coursework. Students write, produce, and perform their own works.

Maine Arts Academy students provide the community with evening performances such as Ten-Minute Play Festival, student directed and produced One Acts, and recitals. Students show visual and three-dimensional art in venues in restaurants and businesses throughout the Waterville, Hallowell, and Augusta area. The school's chamber singers have performed for residents at Woodlands Senior Living in Waterville. Recently, MEAA visual art students created and shared a virtual show highlighting mental health.

In the 2019-2020 school year, Maine Arts Academy provided access to post-secondary readiness activities. Students in 11th and 12th grade were able to participate in a college fair hosted by Maine Arts Academy. 20 colleges were represented with information tables. Students also participated in a college audition workshop in October 2019. A trainer from New York City worked with performing arts students. Some students participated in the Colby College Jan-Plan on the college campus. Theater students participated in college readiness auditioning and participated in a unit on assessing college theater programs. Some students visited Colby College and participated in science lab experiments. Students also participated in a water sample experiment with Colby College, helping them get familiar with the Colby College Campus. Colby College students also visited Maine Arts Academy. Anyone interested in the dance program was able to attend a session with the Dance Director at Colby. A small group of students also visited Dean College in Massachusetts.

In 2020, MEAA amended its Mission and Vision statements. The Board wanted to state MEAA's purpose more succinctly. The Board believed the previous mission and vision statements were wordy and unclear. The Board also adopted a tag line.

### Section 16: Commendations and Considerations

### **Commendations**

- The school has exceeded its target for recurrent enrollment while meeting its annual retention target.
- Students report that they have a safe and healthy school climate.
- Students report that their teachers show that they care about them, expect them to do their best, and that they are helpful with their schoolwork and personal issues.
- Parents report their satisfaction with school communication, the safe and respectful school environment and that the students feel comfortable being themselves.
- There is evidence of the strong integration of the arts and academics.

### **Considerations**

- The school needs to complete the implementation of a standards-based instructional program required by its charter contract and provide the professional development to assist the teachers with this.
- Increase the use of the NWEA resources to achieve the expectations of growth for each student.
- Consider student requests for a library, a complete sex education program, and a sports program.
- The school must fully implement the newly adopted teacher evaluation program.
- Continue the work to reduce the occasion of staff and administrative turnover and create a cohesive unit.
- Develop and implement an appropriate complaint policy.
- The Board should seek training on school finances and the responsibilities and actions of a well-functioning board.
- Ensure that inaccurate data are not certified by the school and that data are correct before being finalized.